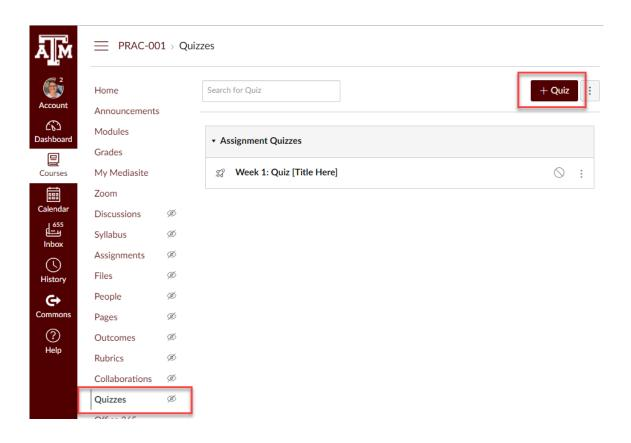
# Setting up Quizzes & Exams in Canvas



### Agenda

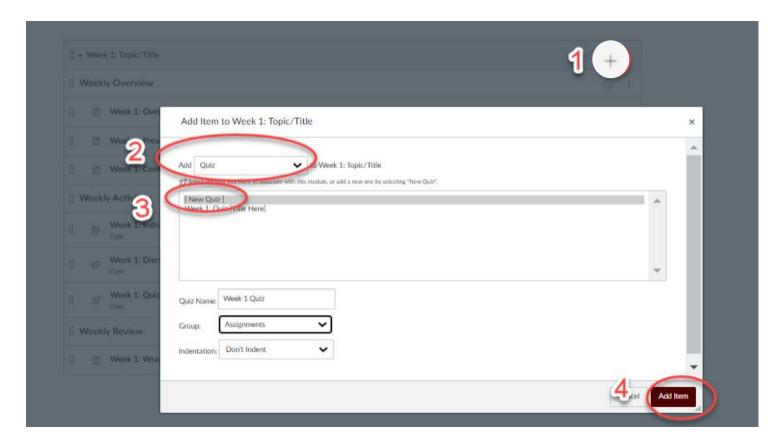
- Creating Quizzes
- Quiz Types
- Settings
- Adding Questions
- Accommodations
- Viewing and Grading Student Submissions
- Goodbye Weighted Columns, Hello Assignment Groups
- Importing Tests from eCampus
- Managing Question Banks
- Q&A

### Create a Quiz from Course Navigation



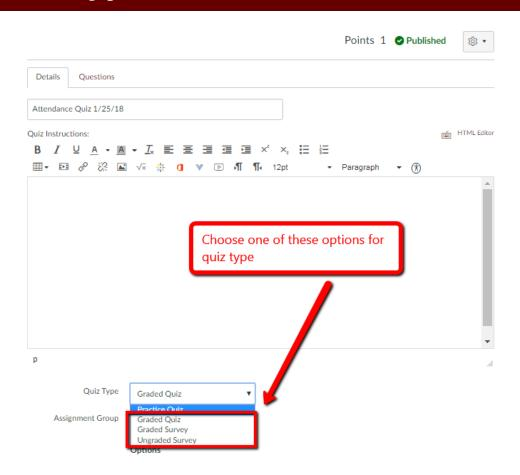


### Create a Quiz from within a Module





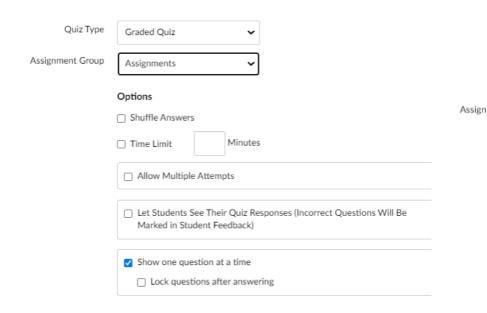
### **Quiz Types**



- Graded quiz
- Practice quiz
- Graded survey
- Ungraded survey



# **Quiz Settings**



| ☐ Filter IP Addresses | ☐ Require an a  | ccess code |  |
|-----------------------|-----------------|------------|--|
|                       | ☐ Filter IP Add | resses     |  |
| Assign to             |                 |            |  |

Until

+ Add

010

000

909

Due

Available from



### **Availability #1**

The quiz is available from 1pm to 3pm on January 30th.

### Time Limit 90 minutes.

Students can work on the quiz for 90 minutes at any time within the availability window.

### **Late Starter**

Student started working at 1:45. Quiz will be auto-submitted at 3pm.

### **Student with Extra Time Accommodation**

Entitled to 135 minutes to work on test.

However, their test is also auto-submitted at 3pm after only 120 minutes.

### **Availability #2**

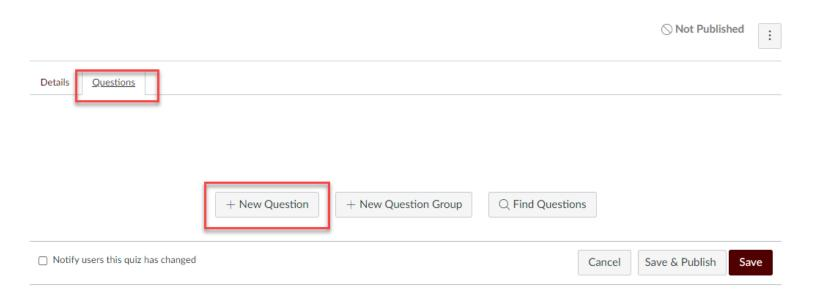
**Availability Window Opens** 11:59 1/20/21

Due 11:59 PM 1/23/21

SUBMISSIONS ACCEPTED BUT MARKED LATE Availability Window Closes 11:59 1/25/21



# Adding Questions to your quiz



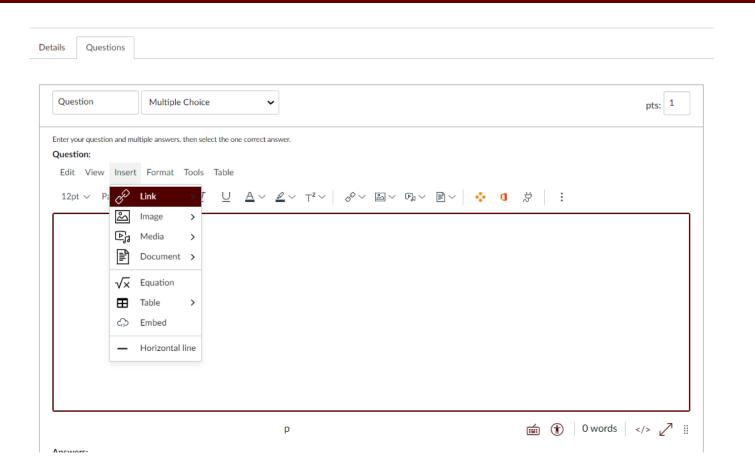


### **Question Types**

- Multiple choice
- Multiple answers
- True/False
- Fill-in-the-blank
- Fill-in-multiple-blanks
- Multiple drop-down
- Matching
- Numerical answer
- Formula (simple formula and single variable)
- Essay
- File upload
- Text (no question)

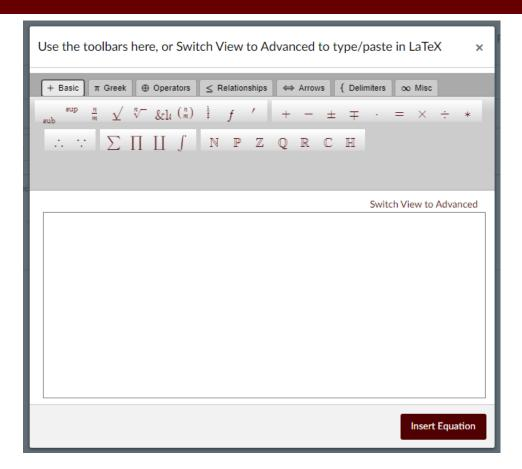


### Rich Content Editor #1



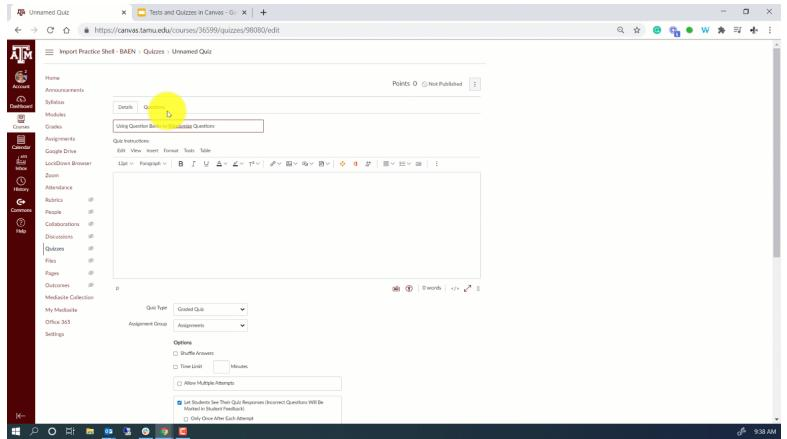


### Rich Content Editor #2





### Randomizing Questions with Question Groups

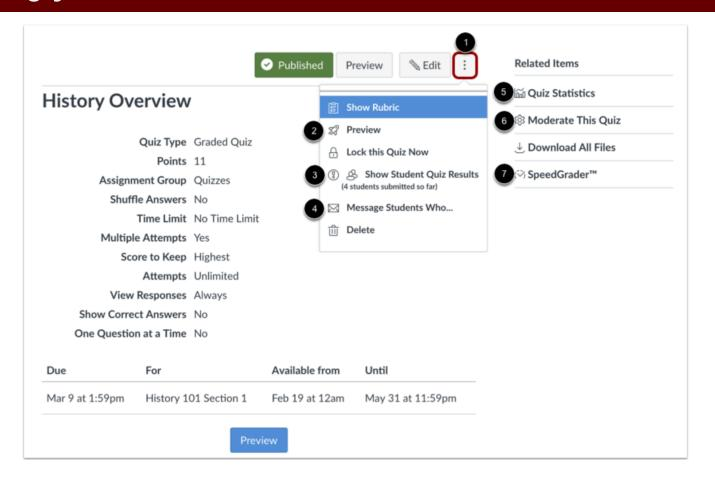




### Things to Know when adding Quiz Questions

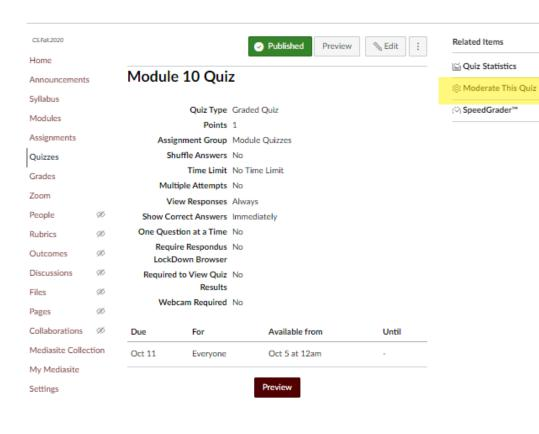
- No Jumbled Sentence, Quiz Bowl, Hot Spot and Ordering types of questions
- Canvas cannot do scientific notation and very small decimals
- Canvas answer options are not labeled ABCD etc. if you have questions that include "both A and B" type answers they will need to be edited before use.
- If a quiz is edited when it is live, the edits will not change the grade or results for any student attempts made before the edit. You will need to manually change the score for those students using the regrade function or allow another attempt.

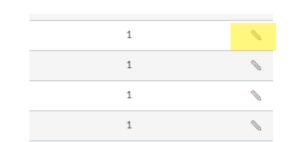
### Publishing your Quiz

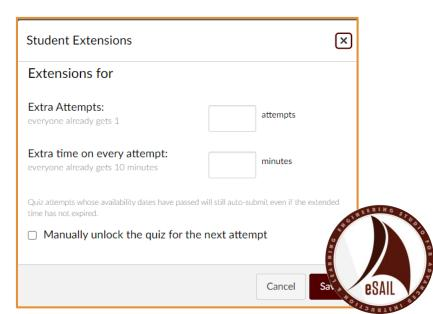




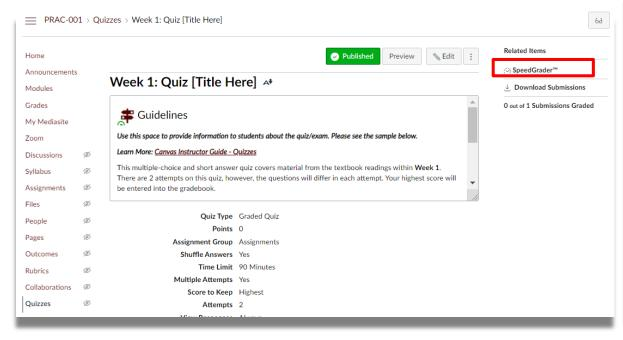
### **Accommodations**

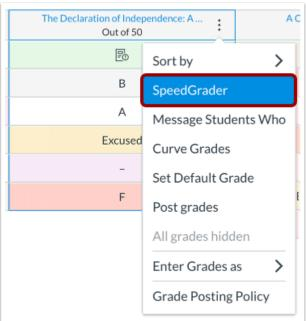






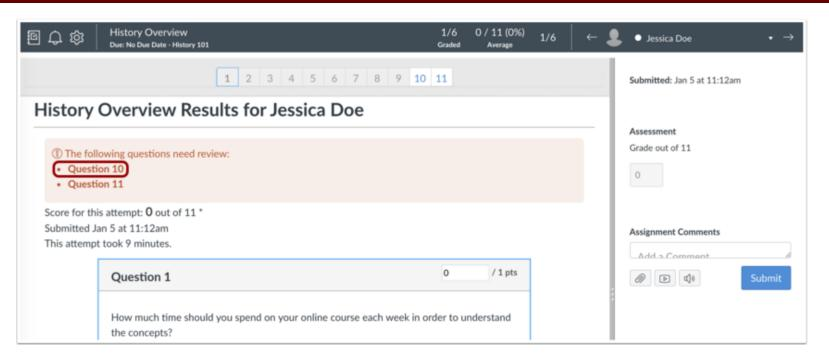
### **Viewing Student Submissions**





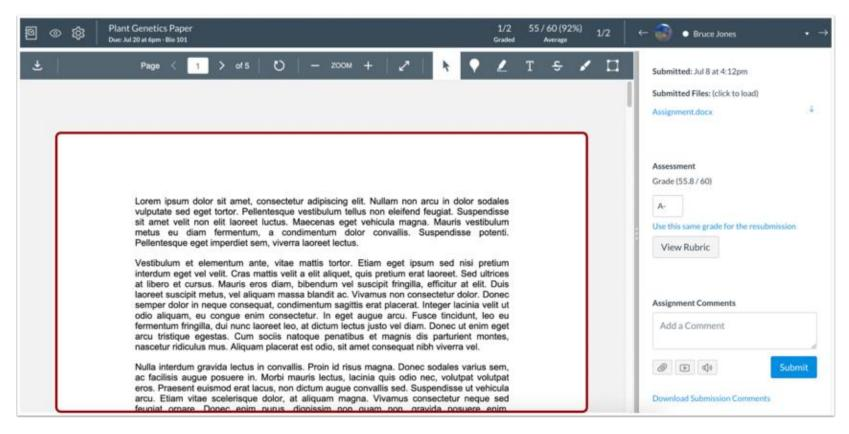


### SpeedGrader #1



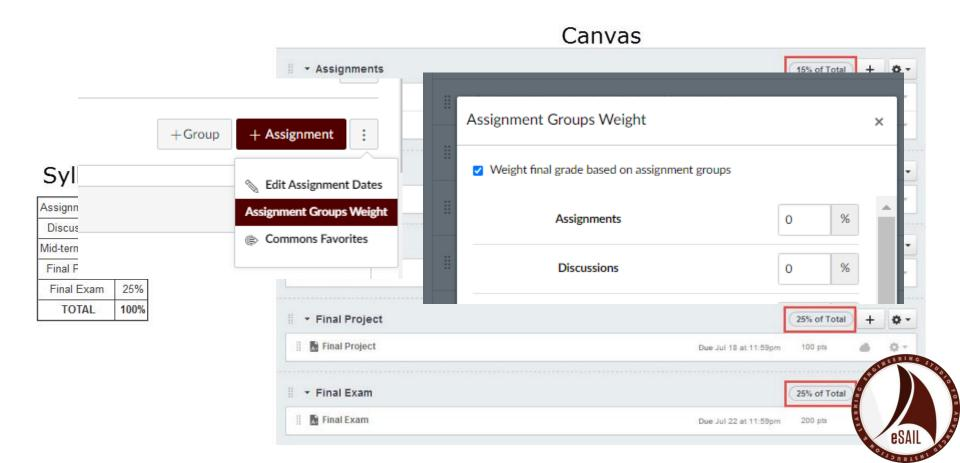


### SpeedGrader #2

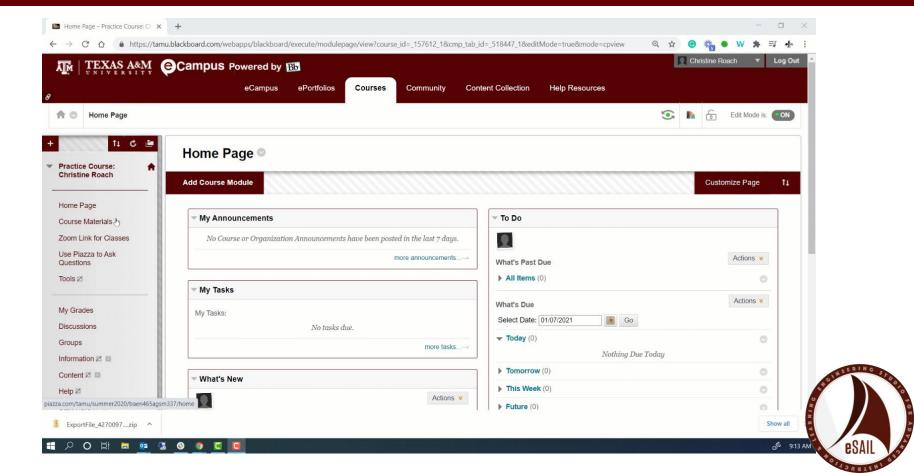





### **Assignment Groups**



### **Exporting from eCampus**



### **Importing into Canvas**



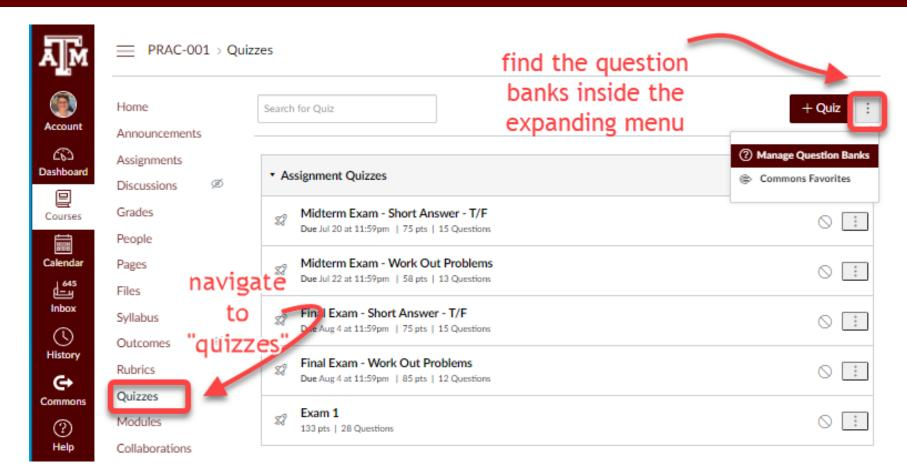


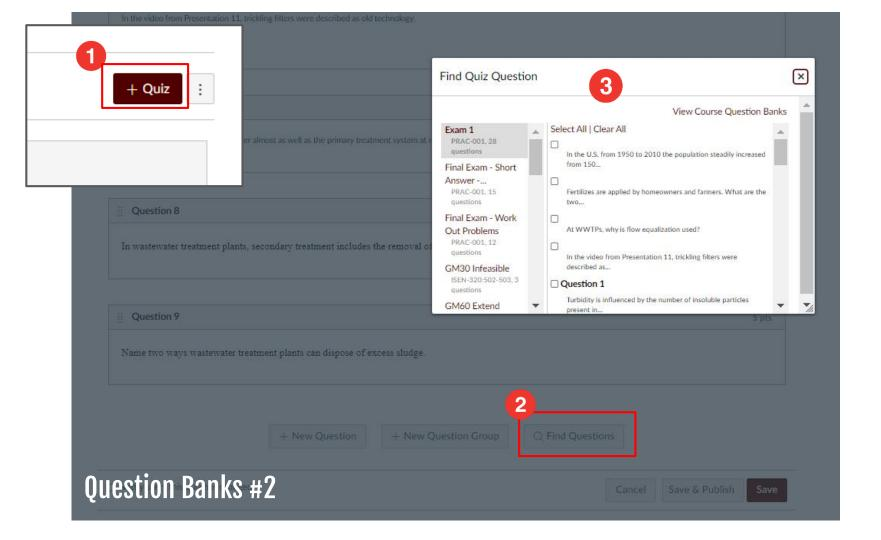
### Things to Know about Importing Tests

- Import packages need to be smaller than 1GB.
- Blackboard export zip files do NOT contain feedback. If you have feedback in your blackboard exams, you must export from Bb using the Common Cartridge format.
- Jumbled Sentence, Quiz Bowl, Hot Spot and Ordering types of questions will not import.
- Rubrics will not import correctly. They must be recreated.

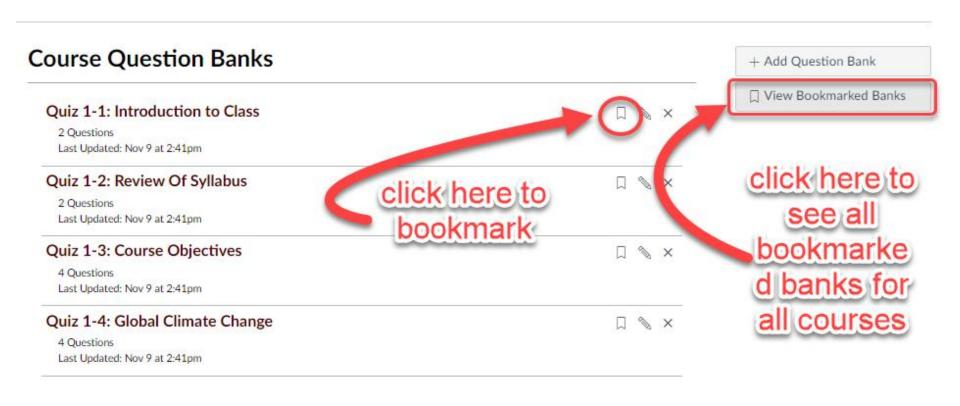


### Question Banks #1





### Reusing Banks across Courses and Semesters



### Things to Know about Question Banks

 If you update a question within a bank, it does not automatically update the quizzes that contain that question. You will need to remove the question from the quiz and then re-add it in order to for it to update



# TAMU Online Proctoring at a Glance







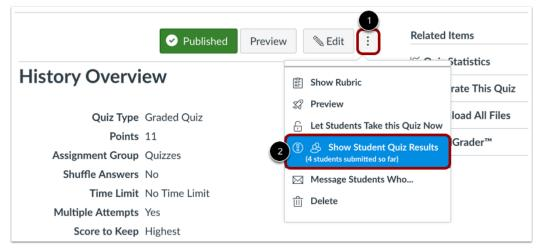


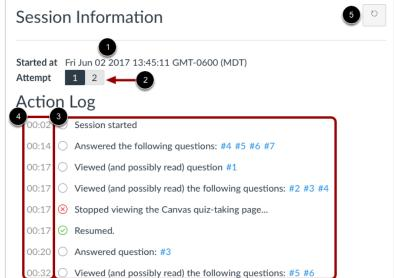


| Type of<br>Proctoring  | Restriction of<br>Software on<br>Computer                                      | Record and Review                         | Automated with<br>Live Proctor Pop-In  | Live Proctoring   | Live Proctoring with<br>Record and Review |
|--|--|---|--|---|---|
| Requires<br>Exam<br>be in LMS  | Yes  | Yes                                       | Yes  | No Yes  |   |
| Minimum System Requirements and Technical Specifications  Canvas eCampus** | Review Minimum     How to Install     Pre-Install Inform     Quick Start Guide |   | Review Minimum     System     Requirements for     Honorlock     System     Check (Scroll     down to "What     You Need") | Review Minimum System Requirements     for Zoom     Zoom Supported Browsers |   |
| Canvas<br>Resources  | <u>Step-by-Step</u><br><u>Guide</u> (PDF)                                      | <u>Step-by-Step</u><br><u>Guide</u> (PDF) | Proctoring with<br>Honorlock Canvas<br>(Video)   | Proctoring with Zoom  | Proctoring<br>with the Aggie              |
| eCampus<br>Resources   | Step-by-Step<br>Guide (PDF)  | Step-by-Step<br>Guide (PDF)               | Proctoring with Honorlock eCampus (Video)  | PDF Guide<br>(No LMS)   | Proctoring Center<br>(No LMS)             |

<sup>\*</sup>Does not work on a Chromebook \*\* eCampus System Check

### Quiz Logs









COMMUNITY **KNOWLEDGE** ▼

Knowledge base 🗸

PRODUCT ▼

GROUP HUB ▼

**EVENTS \*** 

Resources

Search all content

Home > Knowledge > Guides > Canvas > Instructor Guide

Check the

Instructor Guide or search in

Community!

Canvas Instructor Guide Table of Contents

Introduction

Analytics

New Analytics

· Announcements

Assignments

 Attendance (Roll Call) Calendar

# Q&A

